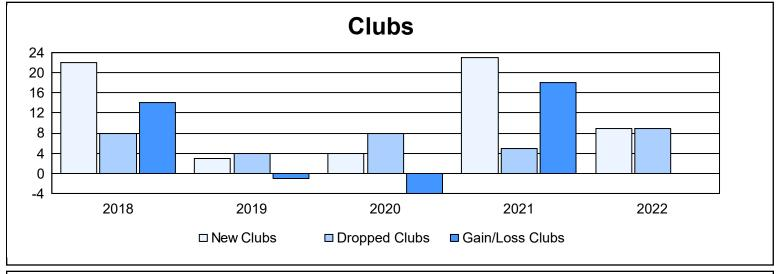
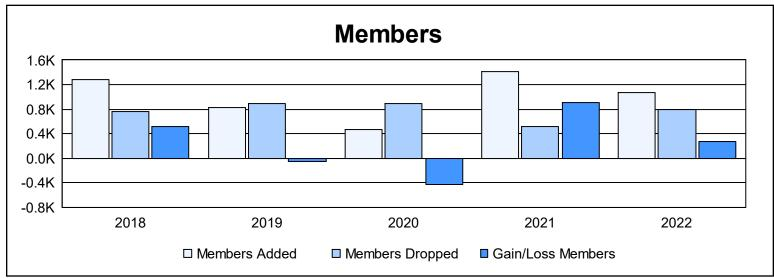
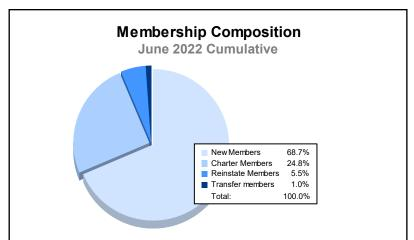
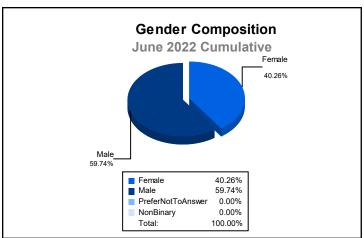
District 3234H1 As of June 2022 Cumulative

Year	New Clubs	Dropped Clubs	Gain/ Loss Clubs	New Members	Charter Members	Reinstate Members	Transfer Members	Total Member Added	Total Members Dropped	Gain/ Loss Members
2017-2018	22	8	14	692	507	67	12	1,278	762	516
2018-2019	3	4	-1	488	154	188	3	833	892	-59
2019-2020	4	8	-4	304	126	37	4	471	892	-421
2020-2021	23	5	18	829	550	25	10	1,414	515	899
2021-2022	9	9	0	731	264	58	11	1,064	795	269
Average	12	7	5	609	320	75	8	1,012	771	241









MBR0065 Page 2 of 2 9/12/2022 2:35:35PM